

Desert Foothills

2023-2024 Student Survey Fall 2023



Summary

Topic Description	Results Comparison		rison
Academic preparation	88%	91%	Washington Elementary School District
School Climate Perceptions of the overall social and learning climate of the school.	74%	77%	Washington Elementary School District
School Safety Perceptions of student physical and psychological safety at school.	71%	70%	Washington Elementary School District
School operations	77%	75%	Washington Elementary School District
Self-Management How well students manage their emotions, thoughts, and behaviors in different situations.	77%	70%	Washington Elementary School District
Social A wareness How well students consider the perspectives of others and empathize with them.	76%	79%	Washington Elementary School District
StudentEngagement	53%	59%	Washington Elementary School District
Supportive Relationships How supported students feel through their relationships with friends, family, and adults at school.	84%	85%	Washington Elementary School District

547 responses

A cademic preparation

Your average



District average: 91%

School Climate

Your average

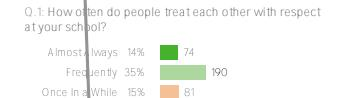


District average: 77% Washington Elementary School District

How did people respond?

Never/Almost Never 4%

Sometimes 33%

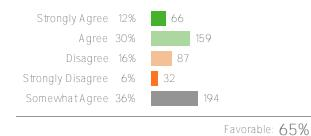


22

178

Favorable: 72%

Q.2: The behavior of other students does not affect my learning at my school.



Q.3: A tyour school, adults treat students with respect.

AlmostAll the Fime 317 Iml	С	С	С	С	С	С

Favorable: 84%

School Safety

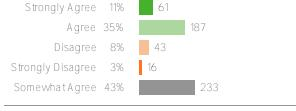
Your average



District average: 70% Washington Elementary School District

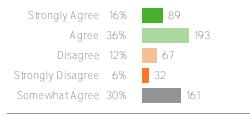
How did people respond? _



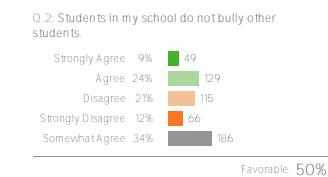


Favorable: 81%

 ${\tt Q.3:}\ {\tt I}\ {\tt do}\ {\tt not}\ {\tt worry}\ {\tt about}\ {\tt my}\ {\tt physical}\ {\tt safety}\ {\tt while}\ {\tt at}\ {\tt school}.$



Favorable: 74%

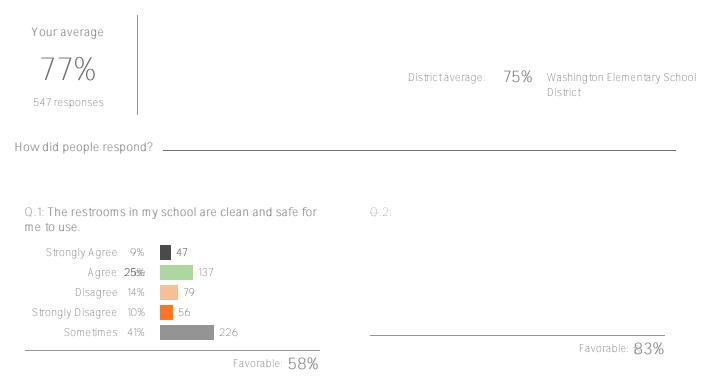


 ${\tt Q.4:}$ If a student is bullied in school, they know how to get help.

Strongly Agree 14%




School operations



m*e*to use a

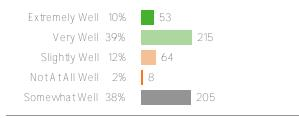
Social Awareness

Your average



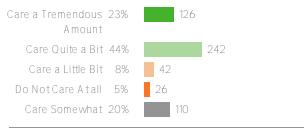
How did people respond?

Q.1: How well do you understand other people's thoughts and ideas?



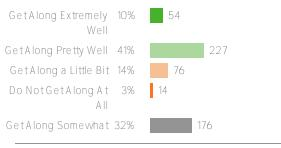
Favorable: 79%





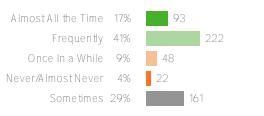
Favorable: 84%

 ${\tt Q.3:}$ How well do you get along with students you don't know?



Favorable: 76%

Q.4: How often do you support other students?



Favorable: 82%

Q.5: How clearly are you able to name and understand your feelings?

Favorable: 61%





Your average

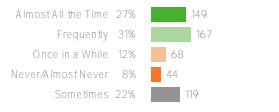


District average: 59% Washington Elementary School District

Supportive Relationships

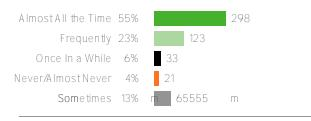


Q.1: I believe I have a teacher or other adult from school who supports me.



Favorable: 74%

Q.2: I believe I have a family member or other adult outside of school who supports me.



Favorable: 89%